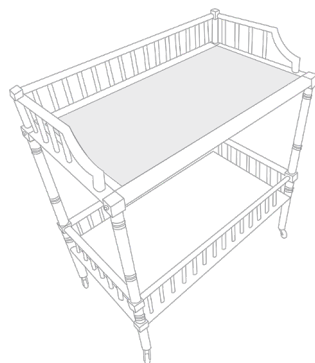
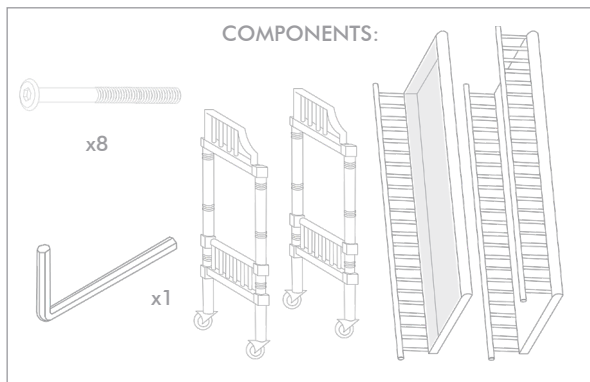


OLIVER BONAS

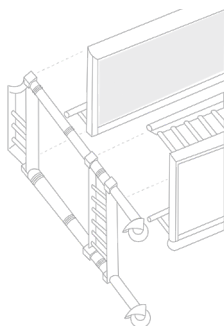
BAMBOO DRINKS TROLLEY

COMPONENTS:



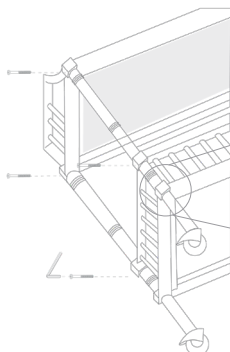
INSTRUCTIONS

1



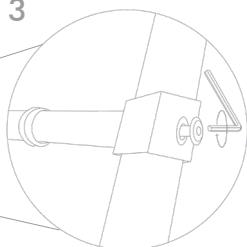
Carefully align
sides to drinks unit

2



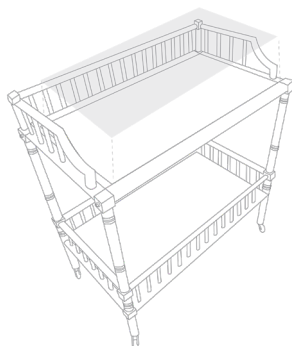
Insert screws and use
allen key to tighten

3



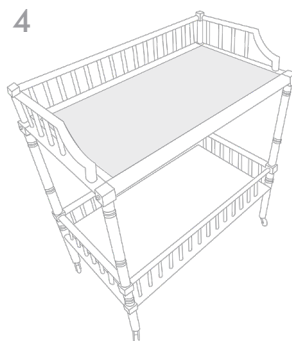
Once all screws are in place,
tighten ittings until firm

2



Turn the trolley over into upright
position. Carefully, insert glass top
shelf into the wooden support frame

4



Periodically check ittings as
they may come loose over time

OLIVER BONAS

We hope you love your purchase, however if you aren't completely happy, please retain your packaging to ensure its safe return

BAMBOU RANGE

Each Bambou piece has been lovingly made by skilled craftspeople

INDONESIA MAHOGANY WOOD & MDF

The framework is made from harvested mahogany
The backing and base panels are made from MDF

Each piece has been handmade and hand sprayed. Due to this, variations in colour and finish may occur

CARING FOR YOUR FURNITURE

To keep your new furniture happy, make sure you keep it dry
Do not place it in front of a radiator or in sunlight and avoid direct heat
Similarly, do not place it outdoors or in any moist environments

Max weight for the glass top 5kg.
Bottom shelf 15kgs. Ensure weight is evenly distributed.
Take care not to overload

Not suitable for children's rooms
Domestic use only

Keep away from fire

Be sure to use a coaster for your cup of tea

CLEANING

Wipe with a damp cloth, followed by a soft dry cloth. Any spills should be wiped dry immediately to avoid discolouration and staining

Avoid abrasive cleaners

Retain this information for reference